




The State of Minnesota Public Education

A MINNCAN RESEARCH SNAPSHOT, MARCH 2016

From demographics to graduation rates, what is the state of education in Minnesota? Here, we highlight a few key facts from our interactive online report.

For a deeper dive, visit: mnstateofed.minncan.org



STUDENTS

Who we're educating in Minnesota: K-12 enrollment, 2015-2016¹



13.6% Special education





8.4% English-language learners



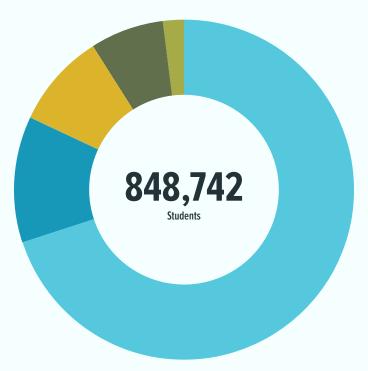
69.5% White

12.0% African American

8.6% Latino

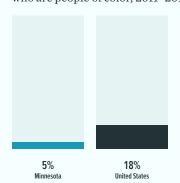
7.4% Asian/Pacific Islander

2.4% Native American



TEACHERS

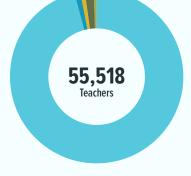
Who's teaching in Minnesota vs. the nation: Percentage of teachers who are people of color, 2011–2012³ Who's teaching in Minnesota: Licensed teachers (FTEs), 2014–2015⁴



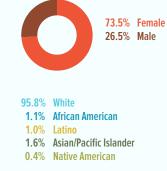
1. "Data Reports and Analytics: Student Data: Student," Minnesota Department of Education, accessed December 9, 2015, http://w20.education.state.mn.us/ MDEAnalytics/Data.jsp. 2. Low-income students are those

2. Low-income students are those eligible for the National School

Lunch Program. Students with family incomes below 130 percent of the Federal Poverty Level are entitled to free school lunch, and students with family incomes below 185 percent of the Federal Poverty Level are entitled to a reduced-price lunch. The 2015 Federal



Poverty Level for a family of four was \$24,250 in annual income.
3. Ulrich Boser, "Teacher Diversity Revisited: A New State-by-State Analysis," Center for American Progress (May 2014), pp. 7-8, accessed December 17, 2015, https://cdn



.americanprogress.org/wp-content/ uploads/2014/05/TeacherDiversity.pdf. 4. "Data Reports and Analytics: Staffing: Staff," Minnesota Department of Education, accessed December 18, 2015, http://w20.education.state.mn.us/ MDEAnalytics/Data.jsp.

SCHOOLS + ENROLLMENT5

Number of public schools, 2015-2016

Traditional public schools: 1,877

Public charter schools: 167



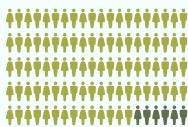
91.8% Traditional public schools

8.2% Public charter schools

K-12 public school enrollment, 2014-2015

Traditional public schools: 795,185

Public charter schools: 47,747



94.3% Traditional public schools

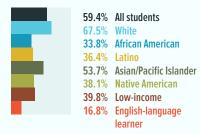
5.7% Public charter schools

PROGRESS


Percentage of Minnesota students achieving proficiency, 2015⁶

Percentage of Minnesota students reaching the proficiency standard, 2012^{7,8}

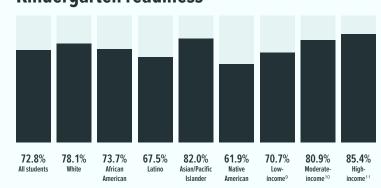
Reading



Math



Kindergarten readiness



School Readiness Study

5. "Schools, Districts and Teachers at a Glance: Minnesota Education Statistics Summary," Minnesota Department of Education, accessed March 9, 2016, http://w20.education.state.mn.us/MDEAnalytics/Summary.jsp; and "Data Reports and Analytics: District Information: Schools and Districts: Education Statistics Summary," Minnesota Department of Education, accessed March 9, 2016,

http://w20.education.state.mn.us/ MDEAnalytics/Data.jsp.

6. "Minnesota Report Card," Minnesota Department of Education, accessed December 10, 2015, http://rc.education.state.mn.us/.

7. "School Readiness/Kindergarten: 2012 School Readiness Study," Minnesota Department of Education (December 11, 2013), p. 17, accessed December 10, 2015, http://education .state.mn.us/MDE/StuSuc/EarlyLearn/ SchReadiK/.

8. Based on a representative sample of students from 10 percent of Minnesota schools

9. Family income below 250% of Federal Poverty Level. 10. Family income between 250% and 400% of Federal Poverty Level. 11. Family income above 400% of Federal Poverty Level.

NATIONAL RANKING

Minnesota's proficiency rate rankings, 2015¹²

4th-grade reading

15th out of 51	19th out of 51	27th out of 42	38th out of 48	27th out of 29	9th out of 13	34th out of 51
All students	White	African American	Latino	Asian/Pacific Islander	Native American	Low-income

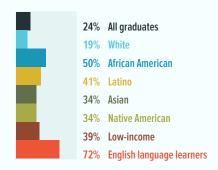
8th-grade math

2nd out of 51	3rd out of 51	12th out of 40	18th out of 48	25th out of 30	4th out of 13	2nd out of 51
All students	White	African American	Latino	Asian/Pacific Islander	Native American	Low-income

National Assessment of Educational Progress

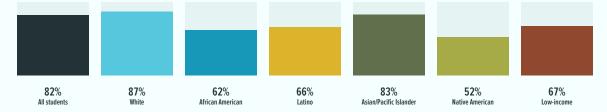
REMEDIATION

Percentage of Minnesota public high school graduates enrolled in one or more developmental education courses (remediation) during their first two years at a Minnesota higher education institution, 2013^{13, 14}



HIGH SCHOOL GRADUATION

Minnesota's four-year cohort graduation rates, class of 2015^{15,16}



Minnesota's national rankings $^{\mbox{\tiny 17}}$ in graduation rates, class of 2014

32nd	31 st	48 th	51 st	47 th	47 th	41 st
All students	White	African American	Latino	Asian/Pacific Islander	Native American	Low-income

12. "NAEP data explorer," U.S.
Department of Education, accessed
December 10, 2015, https://nces.ed.gov/
nationsreportcard/naepdata/dataset
aspx. Rankings include DC but are
not always out of 51. NAEP does not
test every student—it tests a sample of
students in each state—and therefore
states with small populations of racial/
ethnic subgroups do not have large
enough samples of those students to
report proficiency rates.

13. "Minnesota Measures 2015: A Report on Higher Education Performance," Minnesota Department of Education, pp. 34–36, accessed December 11, 2015 http://www.ohe.state. mr.us/pdf/MinnesotaMeasures2015.pdf. 14. Preliminary data.

15. "Minnesota Report Card," Minnesota Department of Education, accessed March 3, 2016,

http://rc.education.state.mn.us/.

16. Regulatory adjusted cohort graduation rates (the percentage of students from the original freshman cohort who graduated in four years with a regular high school diploma).

17. "ED Data Express," U.S. Department of Education, accessed March 3, 2016, http://eddataexpress.ed.gov/state -tables-main.cfm. Rankings include DC and are out of 51 for all student groups except Asian/Pacific Islander and Native American. Rankings for Asian/Pacific Islander are out of 50 and rankings for Native American are out of 49. This is because of differences in how states report graduation rates to the U.S. Department of Education.

Want even more information on how Minnesota schools and students are doing? Visit mnstateofed.minncan.org